IND. ORMO TOT

QRM6 series

Ø6 mm rear panel mount LED indicators



DISTINCTIVE FEATURES

3 mm flush diffused LED, standard, hyper bright or clear water Bi-color LED options

200 mm wire or pin terminations



ENVIRONMENTAL SPECIFICATIONS

- IP67 sealing option (EN60529)
- Operating Temperature Range: -40 °C to +85° C (-40 °F to +185 °F)
- Storage Temperature Range: -55 °C to +100 °C (-67 °F to +212 °F)



GENERAL SPECIFICATIONS

- Max Reverse Voltage: 5 V
- Viewing Angle: 60°
- Life Expectancy: 100,000 hours
- Max Panel Thickness: 3.5 mm
- Torque: 60 cNm

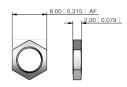


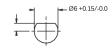
MATERIALS

- Body: Black chrome plated brass
- Lock Washer: Spring steel
- Nut: Black chrome plated brass
- Terminal Seal: Epoxy
- Panel Seal: Nitrile O-ring
- Wires: 24 AWG to UL1061 or UL1213 on request



MOUNTING





The company reserves the right to change specifications without notice.

LED characteristics are dependent upon environmental conditions. Therefore published data should be considered nominal and subject to variations.





QRM6 series

Ø6 mm rear panel mount LED indicators



ELECTRICAL SPECIFICATIONS

STANDARD LED INTENSITY

LED COMPONENT SPECIFICATIONS			
MCD Output (all voltages)	Forward Voltage		
10 mcd	2.0 V		
8 mcd	2.2 V		
6 mcd	2.1 V		
200 mcd	3.8 V		
500 mcd	3.3 V		
10/8 mcd	2.0 V/2.2 V		
	MCD Output (all voltages) 10 mcd 8 mcd 6 mcd 200 mcd 500 mcd		

Bi-color - The color is changed by reversing the polarity of the supply voltage.

SUPER BRIGHT LED INTENSITY

LED COMPONENT SPECIFICATIONS			
	MCD Output (all voltages)	Forward Voltage	
HE Red	700 mcd	2.2 V	
Green	2,000 mcd	3.5 V	
Yellow	8,000 mcd	2.3 V	
Blue	200 mcd	3.3 V	
White	350 mcd	3.3 V	
Orange	500 mcd	2.2 V	

HYPER BRIGHT LED INTENSITY

LED COMPONENT SPECIFICATIONS				
	MCD Output (all voltages)	Forward Voltage		
HE Red	600 mcd	2.2 V		
Green	350 mcd	3.2 V		
Yellow	140 mcd	2.0 V		

- The operating voltage must not be exceeded by more that 10% as this will result in reduced life expectancy
- Luminous intensity is measured at 20 mA on a discrete led unless otherwise stated.
- Luminous intensities and color shades of white LEDs may vary within a batch.
- Luminous intensity will be reduced with lower operating current

Voltage	Operating Voltage	Operating Current
	(Min to Max)	(Typical All Types)
02 (No Resistor)	1.8 to 3.8 VDC	20 mA max
6 VDC	5.4 to 6.6 VDC	20 mA
12 VDC	10.8 to 13.2 VDC	20 mA
24 VDC	21.6 to 26.4 VDC	20 mA
28 VDC	25.2 to 30.8 VDC	20 mA
		201101

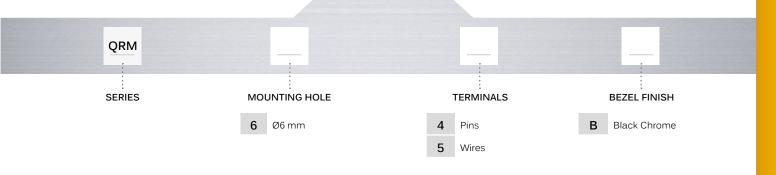
^{*} Customer to supply resistor for desired operating current.

QRM6 series

Ø6 mm rear panel mount LED indicators



BUILD YOUR PART NUMBER







ABOUT THIS SERIES

- Notice: please note that not all combinations of above numbers are available.
 - Standard wire length is 200mm, 24AWG UL1061, red wire denotes Anode (+), black wire denotes Cathode (-) for other wire lengths consult APEM
 - For LEDs with alternate voltages and multi-voltage options consult APEM
 - Bi-color LEDs, by connecting the gold Faston (+) one color is produced, by reversing the supply voltage another color is produced. Bi-color are available up to 28VDC
 - Take care when soldering (recommended solder temperature 270°C 2 sec)

QRM6 series

Ø6 mm rear panel mount LED indicators

REAR MOUNT - WIRE TERMINALS WITH STANDARD BODY



REAR MOUNT - PINS TERMINALS WITH STANDARD BODY



